



### **Standard Features & Accessories**

### All models include

- Both ovens
  - o Overall capacity—4.0 cu. ft. (23"W. x 16-1/8"H. x 18-3/4"D.)
  - o AHAM Standard capacity—3.7 cu. ft. (23"W. x 16-1/8"H. x 17"D.)
- o Three heavy-duty racks/six positions and two halogen oven lights • **Exclusive** VSH™ Pro Sealed Burner
- Exclusive VSH<sup>™</sup> Pro Sealed Burner System (VariSimmer<sup>™</sup> to High) – combination of unique patented burner and top design provides cleanability plus superior performance at simmer and high
- **Exclusive** SureSpark<sup>™</sup> Ignition System for all burners
- **Exclusive** VariSimmer setting for all burners
- Exclusive one-piece tooled and

## **Model Options**

porcelainized cooking surface contains spills for easy cleaning

- Exclusive combination of single U-shaped bake burner and infrared broil burner, all with electric spark ignition
- Six functions natural airflow bake, convection bake, infrared broil, convection infrared broil, convection dehydrate and convection defrost
- Shipped standard with heavy-duty metal knobs with stainless steel finish
- Shipped standard with stainless steel island trim
- Standard kickspace height

### 6GQ models include

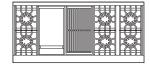
• **Exclusive** one TruPower Plus™ 18,500 BTU Burner (front right burner)

- Five 15,000 BTU stainless steel burners with porcelain/cast iron caps and automatic ignition/re-ignition
- 12"W. thermostatically controlled steel griddle/simmer plate
- 12"W. grill with flavor generator plates and automatic ignition/re-ignition


#### 6G models include

- **Exclusive** one TruPower Plus™ 18,500 BTU Burner (front right burner)
- Five 15,000 BTU brass sealed burners with porcelain/cast iron caps and automatic ignition/re-ignition
- 24"W. thermostatically controlled steel griddle/simmer plate





VGCC560-6GQ\* Six-Burner/Grill/ Griddle Range



VGCC560-6G\* Six-Burner/ 24"W. Griddle Range

#### FINISH DETAILS FOR ALL MODELS

- Stainless Steel (SS), Black (BK), White (WH), Metallic Silver (MS), Graphite Gray (GG), Stone Gray (SG), Taupe (TP), Biscuit (BT), Cotton White (CW), Oyster Gray (OG), Golden Mist (GM), Lemonade (LE), Sage (SA), Mint Julep (MJ), Sea Glass (SE), Iridescent Blue (IB), Viking Blue (VB), Pumpkin (PM), Racing Red (RR), Apple Red (AR), Burgundy (BU), Plum (PL), Chocolate (CH), and Cobalt Blue (CB).
   o Finish designates door front, lower front panel, and side panels.
- o All finishes have black porcelain grates, black porcelain burner caps, black porcelain grate supports, stainless steel knobs and black switches.
- All finishes have stainless steel handle/chrome-plated brackets and stainless steel drip tray pull, control panel, and landing ledge.
- Brass Accent Option (BR)—nameplate, handle endcaps and knob bezels. Brass components have a durable protective coating for maintenance-free normal use.

#### \*Shown throughout with island trim. See Installation Notes & Accessories for details.

#### ORDERING INSTRUCTIONS

First specify model number, and then color code (VGCC560-6GQ**SS**). If ordering optional brass accent, specify code at end (VGCC560-6GQSSBR). If ordering optional LP conversion, specify code at end (VGCC560-6GQSSBRLP).



PLANNING AND DESIGN GUIDE VIKINGRANGE.COM • 1-888-VIKING1



Please see Installation Notes &

Accessories for important installation information

including backguard, highshelf, island trim,

and curb base front.

Star-K Kosher

holidays

Certification for use on the Jewish Sabbath or Jewish

ALL MODELS

### COOKING Professional Custom Series Freestanding Gas 60"W. Sealed Burner Range

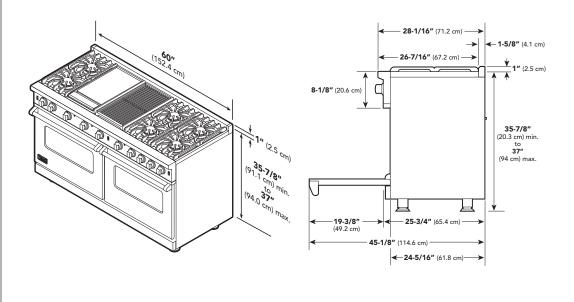


## **Dimensions & Specifications**

### PRODUCT DIMENSIONS & DOOR SWING



VGCC560-6GQ Six-Burner/Grill/ Griddle Range VGCC560-6G Six-Burner/ 24"W. Griddle Range



All models		
Overall width	60″ (152.4 cm)	
Overall height		
Base height		
To top of side trim	35-7/8" (91.1 cm) min. to 37" (94.0 cm) max.	
Legs adjust (with "spindles" fully extended)	1-1/8" (2.9 cm)	
Additions to base height		
To top of island trim	Add 1" (2.5 cm)	
To top of 8" backguard	Add 8" (20.3 cm)	
To top of high-shelf	Add 23-1/2" (59.7 cm)	
Overall depth (from rear)*		
To end of side panel	24-5/16" (61.8 cm)	
To front of door	25-3/4" (65.4 cm)	
To end of landing edge	28-1/16" (71.2 cm)	
To end of door handle	28-11/16" (72.9 cm)	
*Add 1" (2.5 cm) to 60" VGCC ranges installed ag	ainst a combustible wall.	
Dven		
Interior width	23" (58.4 cm)	
Interior height	16-1/8" (41.0 cm)	
Interior depth	Overall – 18-3/4" (47.6 cm)/AHAM – 17" (43.2 cm)	
Overall interior size	Overall – 4.0 cu. ft./AHAM – 3.7 cu. ft.	



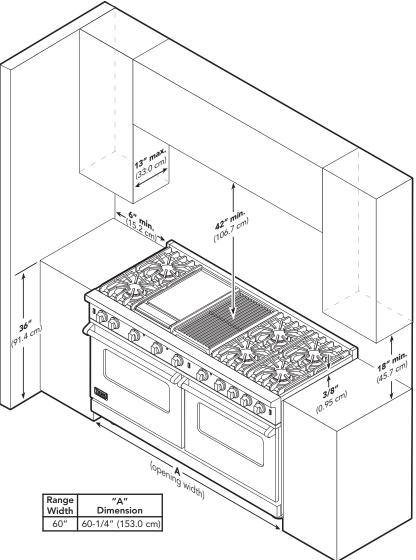
PLANNING AND DESIGN GUIDE VIKINGRANGE.COM • 1-888-VIKING1





### **Dimensions & Specifications**





# Minimum clearances from adjacent combustible construction

- Cooking surface and below, i.e., 36" (91.4 cm) and below o Sides—0"
- Rear—1" with backguard or highshelf; 0" with island trim and non-combustible rear wall; 6" (15.2 cm) with island trim and combustible rear wall
  Top grate support—36" (91.4 cm)
- Above cooking surface, i.e., above
- 36" (91.4 cm)
- o Sides—6" (15.2 cm) o Within 6" (15.2 cm) side clearance, wall cabinets no deeper than 13" (22.0 cm) must be minimum 18"
- (33.0 cm) must be minimum 18" (45.7 cm) above cooking surface

- o Wall cabinets directly above product must be minimum 42" (106.7 cm) for sealed top burners above cooking surface
- Use range only with factory supplied legs
- 1. This range may be installed directly adjacent to existing 36" (91.4 cm) high base cabinets. **Important:** The top grate support **must** be 3/8" (0.95 cm) above the adjacent base cabinet countertop. This may be accomplished by raising the unit using the adjustment spindles on the legs.
- 2. The range **cannot** be installed directly adjacent to sidewalls, tall cabinets, tall appliances, or other side vertical surfaces above 36" (91.4 cm) high.

There must be a minimum of 6" (15.2 cm) side clearance from the range to such combustible surfaces above the 36" (91.4 cm) counter height.

- 3. Within the 6" (15.2 cm) side clearance to combustible vertical surfaces above 36" (91.4 cm), the maximum wall cabinet depth must be 13" (33.0 cm) and wall cabinets within this 6" (15.2 cm) side clearance must be 18" (45.7 cm) above the 36" (91.4 cm) high countertop.
- 4. Wall cabinets above the range must be a minimum of 42" (106.7 cm) above the range cooking surface for the full width of the range. This minimum height requirement does not apply if a range hood is installed over the cooking surface.

IKING PLANNING AND DESIGN GUIDE





#### **Installation Requirements** UTILITY REQUIREMENTS ACCESS REQUIREMENTS GAS • Shipped natural gas standard; O' 0.0000 00-0 61 field convert to LP/propane with optional accessory kit or order as LP VINING by adding LP after color code • Accepts standard VGCC560-6GQ residential 1/2" ID VGCC560-6G Six-Burner/Grill/ gas service line Six-Burner/ • Gas manifold **Griddle Range** 24"W. Griddle Range pressure o Natural gas 5.0" W.C.P. o LP/Propane 10.0" W.C.P. 2-3/4" (7.0 cm) ≻ ELECTRICAL • Four-foot (121.9 cm) cord included Ð with range Three-wire with 31-1/16" ground/three-(78.9 cm) prong plug • 120 V/60 Hz Maximum amp usage— Gas and Electrical o 6G—1.66 connection in o 6GQ-1.66 this area 4-3/8" (11.1 cm) PLUMBING Not applicable **Note:** Ground plug and electrical wire toward the direction of the electrical outlet. ╦ VGCC560-6GQ VGCC560-6G Surface burner rating Grated burners (each) 15,000 BTU LP (4.4 kW)/12,500 BTU LP (3.7 kW) TruPower Plus™ burner (front right) 18,500 BTU Nat. (5.4 kW)/16,600 BTU LP (4.9 kW) 15,000 BTU Nat. (4.4 kW)/ Two at 15,000 BTU Nat. (4.4 kW)/ Griddle 12,500 BTU LP (3.7 kW) 12,500 BTU LP (3.7 kW) Grill 18,000 BTU Nat. (5.3 kW)/ 16,000 BTU LP (4.7 kW) Broil burner rating 18,000 BTU Nat. (5.3 kW)/16,000 BTU LP (4.7 kW) Both ovens Bake burner rating Both ovens 30,000 BTU Nat./LP (8.8 kW)







### Installation Notes & Accessories

A backguard, high-shelf, or island trim must be used for all installations.

#### **Island Trim**

- Stainless Steel (SS)
- Coordinates with all finishes
- For island/peninsula installation
- Can replace backguard if wall is non-combustible
- Included and shipped automatically with range

odel	Description	Approx. ship wt. lbs. (kg)
OTII	60"W. island trim	15 (6.8)
OTII	60"W. island trim	15 (6.8)

### 8"H. Backguard

- Stainless Steel (SS)
- Coordinates with all finishes

Model	Description	Approx. ship wt. lbs. (kg)
P601BG8	60"W. backguard	24 (10.8)

#### High-shelf

- Stainless Steel (SS)
- Coordinates with all finishes
- Shelf comes attached to a 24"H. backguard

Model	Description	Approx. ship wt. lbs. (kg)
B60HS24	60″W. high-shelf	60 (27.0)

### **Countertop Side Trim**

- Stainless Steel (SS)
- Coordinates with all finishes
- One pair of trim
- Installs on side of unit; overlaps countertop

Model	Description	Approx. ship wt. lbs. (kg)
P24CST	24"D. side trim	2 (0.9)

### **Countertop Rear Trim**

- Stainless Steel (SS)
- Coordinates with all finishes

Model	Description	Approx. ship wt. lbs. (kg)
P60CRT	60″W. countertop rear trim	2 (0.9)





### COOKING Professional Custom Series Freestanding Gas 60"W. Sealed Burner Range



### Installation Notes & Accessories

### Curb Base Front

- Stainless Steel (SS)
- Coordinates with all finishes
- Front only
- Conceals range legs
- Completely assembled
- Easily clips onto range legs after range is installed

### **Custom Curb Base Front**

- Remove stainless steel front and recycle
- Conceals range legs
- Attach locally supplied trim
- Completely assembled
- Easily clips onto range legs after range is installed
- Provides drop-in range look

Model	Description	Approx. ship wt. lbs. (kg)
P60CBF4	60"W. curb base front	11 (5.0)

### LP/Propane Conversion Kit

• Allows for field conversion of range from natural gas to LP

Model	Description	Approx. ship wt. lbs. (kg)
LPKPDR	Natural to LP/propane conversion kit	2 (0.9)

### **Compliance Information**



### WARRANTY INFORMATION\*

- Three-year full warranty—complete product
- Ten-year limited warranty—porcelain oven and porcelain inner door panel
- Five-year limited warranty—surface burners, griddle burners, grill burners, and oven burner
- Ninety-day limited warranty-cosmetic parts such as glass, painted, and decorative items

\* For complete warranty see Use & Care Guide. Warranty valid on Viking products shipped within the United States and Canada.



PLANNING AND DESIGN GUIDE VIKINGRANGE.COM • 1-888-VIKING1